

the <u>beginning</u>

Built on Heritage and Tradition, Leisure Lawns Collection is known for its craftsmanship and quality. In 1987, a young Amish farmer in Lancaster County, Pennsylvania, started building wooden lawn furniture as a way to supplement his income. As he began offering them for sale at local farmers markets and shops, the customer interest grew. He began expanding his product line to include more wooden lawn furniture. Years later, the introduction of maintenance-free poly brought more changes to the Leisure Lawns Collection. Many of the wooden styles were adapted to poly, making the furniture more durable and colorful. Leisure Lawns has now been producing poly furniture for sixteen years and continues to introduce new designs and continues to improve on their other designs.

Leisure Lawns eventually outgrew its space on the farm and moved to a larger facility in New Holland, PA. We now operate in a 16,000 square foot manufacturing facility with a 20,000 square foot warehouse. This increased warehouse space allows us to keep more inventory on hand, helping to ship products in a timely manner.

After 33 years in business, Leisure Lawns Collections is still run by a family member of the Amish farmer who started the business. Leisure Lawns is continuously improving its products and adding new ones and is now shipping furniture all over the United States and Canada. At Leisure Lawns, we still place the highest value on hard work, superior craftsmanship and customer satisfaction.





table of contents

4	The Best Value in Poly Furniture
5	Fan Back Chairs
6	Fanback Chairs & Accessories
8	Outdoor Dining Furniture
10 12	Dining Height Fanback Dining English Garden Dining
14 15 16 19 20	Counter & Bar Height English Garden Counter & Bar Classic Island Balcony Chair Balcony Settee Swivel Balcony & Pub
22	Lounge Furniture
24 28 30 32 34 36 37 38	Mission Deep Seating Fanback Swing & Gliders Curve Back Easy Chair West Chester Porch Rockers Chaise Lounge Planters & Trash Receptacles
39	Poly Product Guide
39 40 42 44 45 46 47 48	Fanback Product Guide Lounge Furniture Guide Outdoor Dining Guide Misc Furniture Guide Mission Deep Seating Guide Upholstery Options Poly Warranty & Care Poly Colors
50	Wooden Furniture
52	Wood Product Guide

THE BEST VALUE

in Outdoor Poly Furniture









POLY CONSTRUCTION

Produced with plastic lumber made from high-density polyethylene which would normally be disposed into our landfills.

22 POLY COLORS

Nineteen beautiful poly infused with color and UV stabilizers along with three rustic colors (see page 41).

MAINTENANCE-FREE

Our furniture will not rot, rust or fall apart from wear. It does not require painting and is built to endure harsh weather.

THICKER LEG CONSTRUCTION

The legs of our poly furniture are 1½" thick by 3½" wide, giving our furniture additional strength and stability.

STAINLESS STEEL FASTENERS

We use high-quality stainless steel fasteners on all of our poly furniture which are proven to be more resistant to corrosion.

QUALITY ASSURANCE

All of our furniture is made using only the highest quality products, allowing us to stand behind our products knowing it will serve you well in the years to come.

RUSTIC COLORS

with a Smooth Finish

The Rustic Finish combines the look of natural wood with the quality and smoothness of poly. Look for these rustic colors throughout our catalog. Available in three colors -


Rustic Burgundy, Rustic Nutmeg and Rustic Gray.











FANBACK CHAIR

The Fanback Chair is our signature chair and best seller. Based on the Adirondack style chair, this chair features an elegantly curved back with a gently sloping seat. These chairs are extremely comfortable, making it the ideal choice for the beach, decks or patios.







FANBACK CHAIRS AND ACCESSORIES













Our most popular chair is an ideal choice for your patio or deck. These chairs are comfortable and will make spending time with family and friends more enjoyable. Pair the Fanback Chair with a Conversation Table or Round Side Table for an even more relaxing experience.

















OUTDOOR DINING

DINING, COUNTER & BAR HEIGHTS

At Leisure Lawns, it is our goal to bring leisure living and relaxation to your backyard. Whether you want to entertain guests or have a special family meal outdoors, we have the furniture that will make that possible.

At Leisure Lawns, we have three different heights of furniture in our outdoor dining collection - Dining Height, Counter Height and Bar Height. Our chairs are designed to be paired with any of our tables.







FANBACK DINING

DINING HEIGHT













Our Bistro chair and Bistro swivel chair continues with the comfortable design of the popular Fanback chair. The Bistro and Swivel Bistro are at standard chair height making it an ideal dining chair. Pair them with any of our dining height tables for a comfortable dining set.











ENGLISH GARDEN

DINING HEIGHT







Page 12








This dining series carries a touch of elegance carried over from the old English styles. With its straight lines and simple style, this collection allows for multiple pairings of tables and chairs.











ENGLISH GARDEN

COUNTER/BAR HEIGHT




This dining series carries a touch of elegance carried over from the old English styles. With its straight lines and simple style, this collection allows for multiple pairings of tables and chairs.













CLASSIC ISLAND

The Classic Island, featuring two shelves, is the perfect compliment to any outdoor dining environment. Pair with our barstools or any of our counter or bar height chairs.

NEW this year is the Swivel Barstool (178).











BALCONY CHAIR

COUNTER/BAR HEIGHT













The Balcony chair continues with the tradition of the comfortable Fanback chair at a counter or bar height. Pair these chairs with one of our tables for an ideal dining setting to entertain family and friends. The Balcony Chair is available at counter and bar height. *NEW this year* are the 60" and 72" square dining tables.











BALCONY CHAIR COUNTER/BAR HEIGHT

PRODUCT GUIDE p.42,43

The Balcony chair continues with the tradition of the comfortable Fanback chair at a counter or bar height. Pair these chairs with one of our tables for an ideal dining setting to entertain family and friends.













BALCONY SETTEE

Perfect for small areas, this Balcony Settee is available at dining, counter or bar height and is the ideal place for a perfect moment with a friend or spouse.











SWIVEL BALCONY & PUB

COUNTER/BAR HEIGHT













The Swivel Balcony and Swivel Pub chair make getting in and out of them easy! The Swivel Balcony chair features a comfortable contoured back similar to our popular Fanback chair. The Swivel Pub chair features a more straight back. Both of these chairs can be paired with any of our tables.

















LOUNGE FURNITURE

Brew yourself a cup of coffee or tea, grab a good book, a cozy blanket and join me outside.

Listen to the wind whispering through the leaves, or the laughter of children playing in the yard. Sit back, relax and breathe deep.

NEW this year is the introduction of the Mission Deep Seating Collection. This new design offers a slightly curved leg, arched arm tops and a distinctive diamond design. We are also offering upholstery to go along with this new series. See page 45, 46 for more details on this collection of furniture.

At Leisure Lawns, it is our goal to make your time of refreshment comfortable and enjoyable. We offer a large selection of swings, gliders, benches and rockers all designed to make relaxing at home the best it can be.



MISSION DEEP SEATING

CHAIR & LOVE SEAT













This new design offers a slightly curved leg, arched arm tops and a distinctive diamond design. Mission Deep Seating is perfect for outdoors under a pavilion or pergola or even an indoor sunroom or screened in porch. The possibilities are endless with this new lounge collection.











MISSION DEEP SEATING

SOFA & SECTIONAL







Page 26







With our new Mission Deep Seating Collection, we are offering a corner sectional that offers many configurations. This sectional can be bought as a set, or you can mix and match the modular piece to create your own combination. For more details on the corner sofa and its modular options, see page 45.












FANBACK SWING & GLIDERS














Drawing from our popular Fanback chair, the Fanback swing and glider feature a gently curved back and less sloped seat than the Adirondack. This makes them easier to get in and out of, making it the ideal lounge furniture for your porch, patio or deck.











CURVE BACK gliders, benches, swings













This series, designed for comfort, features a gently curved back and perfectly contoured seat. The Curve Back benches, swings, and gliders are all available in 4' and 5' lengths.












EASY CHAIR GLIDERS, SWINGS, AND ROCKERS













With its curved seat and contoured back, the Easy Chair is a relaxing experience. Not only does this chair come in extra wide, it is also a great chair for a taller person.









Easy Chair



WEST CHESTER

GLIDERS, SWINGS, AND BENCHES







Page 34







Similar to the Curve Back series, the West Chester features a lower back for a more economy style. The West Chester is ideal for everyday moments of outdoor living.







CUSTOM ENGRAVING

Are you looking for a special gift for a wedding or anniversary?

Custom engraving is available on our poly and wood swings, gliders & benches.

Custom engraving will incur an additional upcharge.







PORCH ROCKERS

There is nothing like a comfortable rocker to take you back to the good old days.











CHAISE LOUNGE

Our Chaise Lounges are the ultimate pool side seating. They are spacious and comfortable. They come with added wheels making them easy to move around.















PLANTERS & TRASH RECEPTACLES

PRODUCT GUIDE p.44

Durable and attractive, our planters and trash receptacles do their job with style. They are perfect for residential or commercial settings.







FANBACK CHAIR & ACCESSORIES



Fanback Chair (360) $32"D \times 32"W \times 40"H$ Seat Size: $20"D \times 23"W \times 15"H$



Folding Chair (368) 32"D x 32"W x 40"H Seat Size: 20"D x 23"W x 15"H



Fanback Rocker (365) 32"D x 32"W x 44"H Seat Size: 20"D x 23"W x 18"H



Fanback Settee (202) 42"D × 64"W × 40"H Seat Size: 20"D × 23"W × 15"H



Kids's Fanback Chair (312) 25"D × 22"W × 29"H Seat Size: 15"D × 16"W × 10.5"H



Ottoman (701) 18"D × 21"W × 13"H



Cup Holder (81)
Our cup holders are designed to fit any of our furniture and are easily fastened with two screws.



Conversation Table (69) 38"Dia x 20"H



Coffee Table (970) 17"D x 39"W x 18"H



Round Side Table (76) 22"Dia x 20"H



Double Tier Table (74) 22"Dia x 28"H 2nd Shelf 9"H - 16"x16"

LOUNGE FURNITURE COLLECTION

FANBACK



Fanback Glider (340) 28"D x 51"W x 45"H Seat Size: 20"D x 46"W x 18"H



Fanback Swing (341) 32"D × 51"W × 32"H Seat Size: 20"D × 46"W



Fanback Glider (114) $28\text{"D} \times 28\text{"W} \times 45\text{"H}$ Seat Size: $20\text{"D} \times 23\text{"W} \times 18\text{"H}$



Fanback Swivel Glider (119) $28\text{"D} \times 28\text{"W} \times 45\text{"H}$ Seat Size: $20\text{"D} \times 23\text{"W} \times 18\text{"H}$



 $\begin{array}{c} \textbf{Vinyl A-Frame (106)} \\ 76\text{"D} \times 86\text{"W} \times 76\text{"H} \\ \text{For 4' and 5' Swings. Available in Clay \& White} \end{array}$

CURVE BACK



4' Curve Back Glider (406) 30"D \times 51"W \times 40"H Seat Size: 18"D \times 46"W \times 18"H



4' Curve Back Swing (416) 30"D × 51"W × 28"H Seat Size: 18"D × 46"W



4' Curve Back Bench (426) 30"D × 51"W × 40"H Seat Size: 18"D × 46"W × 18"H



Curve Back Glider (110) 30"D x 28"W x 40"H Seat Size: 18"D x 23"W x 18"H



Curve Back Swivel Glider (116) 30"D \times 28"W \times 40"H Seat Size: 18"D \times 23"W \times 18"H



5' Curve Back Glider (506) 30"D × 63"W × 40"H Seat Size: 18"D × 58"W × 18"H



5' Curve Back Swing (516) 30"D × 63"W × 28"H Seat Size: 18"D × 58"W



5' Curve Back Bench (526) 30"D × 63"W × 40"H Seat Size: 18"D × 58"W × 18"H



Curve Back Chair (300) 30"D × 28"W × 40"H Seat Size: 18"D × 23"W × 18"H



Curve Back Rocker (301) 32"D x 28"W x 40"H Seat Size: 18"D x 23"W x 17"H

LOUNGE FURNITURE COLLECTION

WEST CHESTER



4' West Chester Glider (400) 30"D \times 51"W \times 36"H Seat Size: 18"D \times 46"W \times 18"H



5' West Chester Glider (500) 30"D × 63"W × 36"H Seat Size: 18"D × 58"W × 18"H



4' Easy Glider (404) 28"D x 51"W x 45"H Seat Size: 19"D x 46"W x 18"H



EASY CHAIR

5' Easy Glider (504) 28"D × 64"W × 45"H Seat Size: 19"D × 58"W × 18"H



4' West Chester Swing (410) 30°D × 51"W × 24"H Seat Size: 18"D × 46"W



5' West Chester Swing (510) $30"D \times 63"W \times 24"H$ Seat Size: $18"D \times 58"W$



4' Easy Swing (414) 28"D × 51"W × 35"H Seat Size: 19"D × 46"W × 18"H



5' Easy Swing (514) $28"D \times 64"W \times 35"H$ Seat Size: $19"D \times 58"W \times 18"H$



4' West Chester Bench (420) 30"D x 51"W x 36"H Seat Size: 18"D x 46"W x 18"H



5' West Chester Bench (520) 30"D × 63"W × 36"H Seat Size: 18"D × 58"W × 18"H



Easy Rocker (325) 32"D x 29"W x 45"H Seat Size: 19"D x 23"W x 18"H



Easy Glider (111) 28"D × 28"W × 45"H Seat Size: 19"D × 23"W × 18"H



Child's Swing (30) $20"D \times 23"W \times 18"H$ Seat Size: $12"D \times 17"W$



English Garden Bench (940) $26\text{"D} \times 46\text{"W} \times 41\text{"H}$ Seat Size: $17\text{"D} \times 40\text{"W} \times 18\text{"H}$



Easy Chair (320) 28"D × 23"W × 45"H Seat Size: 19"D × 23"W × 18"H



Foot Stool (802) 15"D x 15"W x 10"H



Gliding Foot Stool (194) 20"D x 18"W x 12"H



Z H

NGLISH GARD

Conversation Table (69) 38"Dia x 20"H



Coffee Table (970)




Round Side Table (76)



Double Tier Table (74)22"Dia x 28"H
2nd Shelf 9"H - 16"x16'

OUTDOOR DINING - TABLES



96" Counter Height Table (896C)

96"L x 43"W x 36"H

96" Bar Height Table (896B)

96"L x 43"W x 39"H

96" Dining Table (896D)

96"L x 43"W x 30"H

OUTDOOR DINING - CHAIRS

DINING HEIGHT COUNTER HEIGHT

BAR HEIGHT

OTHER CHAIRS



Bistro Chair (321D) 26"D x 26"W x 43"H **Seat Size:** 19"D × 21"W × 18"H



Balcony Chair (321C) 28"D x 26"W x 48"H Seat Size: 19"D x 21"W x 24"H

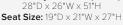


Balcony Chair (321B) 28"D x 26"W x 51"H Seat Size: $19"D \times 21"W \times 27"H$



Designed for use with counter and bar height Balcony chairs.

High Back Swivel Balcony Chair (79A)





Swivel Balcony Chair (328B)

Seat Size: $19"D \times 21"W \times 27"H$



Swivel Pub Chair (77C) 27"D x 26"W x 44"H Seat Size: $17"D \times 21"W \times 24"H$



Swivel Pub Chair (77B)

Seat Size: $17"D \times 21"W \times 27"H$

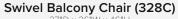


design increases stability.

Bistro Swivel Chair (328D)

26"D x 26"W x 43"H Seat Size: $19"D \times 21"W \times 18"H$

Improved



Seat Size: $19"D \times 21"W \times 24"H$



Balcony Settee (322B) **Seat Size:** 19"D × 21"W × 27"H



27"D x 26"W x 47"H

DINING BENCHES

42" Dining Bench (164) 42"L x 15"W x 18"H

Bistro Settee (322D)

Seat Size: $19"D \times 21"W \times 18"H$

English Garden Side Chair (220D)

26"D x 19"W x 41"H Seat Size: $17"D \times 19"W \times 18"H$



English Garden Side Chair (220C)

26"D x 19"W x 46"H Seat Size: $17"D \times 19"W \times 24"H$



English Garden Side Chair (220B)

26"D x 19"W x 49"H Seat Size: $17"D \times 19"W \times 27"H$



English Garden Arm Chair (221B)

26"D x 24"W x 49"H

Seat Size: $17"D \times 19"W \times 27"H$



6' Dining Bench (166)



96"L x 15"W x 18"H

72"L x 15"W x 18"H



26"D x 24"W x 49"H Seat Size: $17"D \times 19"W \times 27"H$



English Garden Arm Chair (221D)

26"D x 24"W x 41"H **Seat Size:** 17"D x 19"W x 18"H



26"D x 24"W x 40"H Seat Size: $17"D \times 19"W \times 18"H$



Balcony Settee (322C)

Seat Size: $19"D \times 21"W \times 24"H$



English Garden Arm Chair (221C)

26"D x 24"W x 46"H Seat Size: $17"D \times 19"W \times 24"H$

English Garden Swivel Chair (228D) English Garden Swivel Chair (228C) English Garden Swivel Chair (228B)

26"D x 24"W x 46"H Seat Size: $17"D \times 19"W \times 24"H$



Mission Serving Table (848D) 22"D x 47"W x 30"H

Mission Serving Table (848C)

22"D x 47"W x 36"H



Mission Serving Table (848B)

22"D x 47"W x 39"H

SLANDS



Classic Island (162C)

61"L x 34"W x 36"H 48"L x 25"W (Base) **Top Shelf -** 23"D x 41.5"W x 12"H Bottom Shelf - 23"D \times 41.5"W \times 16"H



Classic Island (162C) w/door option

61"L x 34"W x 36"H 48"L x 25"W (Base) **Top Shelf -** 23"D × 41.5"W × 12"H Bottom Shelf - 23"D \times 41.5"W \times 16"H



Classic Island (162B)

62"L x 34"W x 39"H 48"L x 24"W (Base) Top Shelf - 23"D $\times 41.5$ "W $\times 12$ "H Bottom Shelf - 23"D \times 41.5"W \times 17"H



Lumbar Rocker (84)

32"D x 26"W x 44"H Seat Size: $18"D \times 19"W \times 17"H$



Hickory Rocker (83)

Seat Size: $18"D \times 19"W \times 17"H$



Barstool (173)



Swivel Barstool (178)



Chaise Lounge No Arms (801)

80"D x 23"W x 44"H **Seat Size:** $45"D \times 23"W \times 15"H$; Back: 20"W



S

BARSTOOL

Chaise Lounge with Arms (801A)

80"D x 28"W x 44"H **Seat Size:** 45"D x 23"W x 15"H; Back: 20"W



CHAISE LOUNGES

Planter Bench (950)

19"D x 84"W x 18"H Inserts Included



Planter (960)

19"D x 19"W x 18"H Inserts Included



Trash Receptacle 1 Hole (931)



Trash Receptacle 4 Holes (934)

21"D x 22"W x 35"H

Designed to accommodate a 55 gal. drum liner.

MISSION DEEP SEATING & TABLES



Mission Chair (901) 34"D x 34"W x 38"H

Seat Size with Cushions: 21"D x 24"W x 18"H



Mission Reclining Chair (901R)

34"D x 34"W x 38"H

Seat Size with Cushions: 21"D x 24"W x 18"H



Mission Love Seat (902)

34"D x 57"W x 38"H

Seat Size with Cushions:

21"D x 47"W x 18"H



The Mission Reclining Chair (901R) features a hinged back with a simple handle and notch system to adjust the amount of slant to suit your back.



Mission Sofa (903)

34"D x 82"W x 38"H

Seat Size with Cushions:

21"D x 72"W x 18"H



Mission Ottoman (971)



Mission Corner Sofa (904)

34"D x 108" W x 38"H

Seat Size with Cushions:

21"D x 18"H Outside Sections: 22" W Center Section: 18" W



Mission End Table (977)



Mission Modular Section (905)

Seat Size with Cushions: 21"D x 24"W x 18"H



Mission Coffee Table (948) 22"D x 47"W x 18"H

MISSION DEEP SEATING CORNER EXPANSION OPTIONS



Mission Deep Seating has an expandable option using a modular section. You can create multiple configurations from two types of base units, the 904 Corner Sofa and one or more 905 Modular Sections. Using a system of straps and pins, each unit locks securely to the next. This lets you arrange a solid customizable and expandable seating solution.







UPHOLSTERY OPTIONS

Leisure Lawns Collection is now offering beautiful fabrics for their new Deep Seating Collection. Our fitted cushions and accents pillows are crafted with material from Sunbrella, the leader in outdoor performance fabrics. Our fabrics are stain, fade and water resistant, making them as tough as they are beautiful.





Seat Cushions Available in Soft (Left Side) and Firm Feel (Right Side) and All Fabrics



Canvas Flax 5492-0000



Solid Fabrics

Canvas Granite 5402-0000



Canvas Aruba 5416-0000



Canvas Ginkgo 54011-0000



Neck Pillows Available with ties for horizontal backs



Spectrum Indigo



Dupione Dove



Dupione Latte

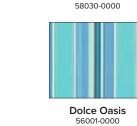


Dupione Deep Sea 8019-0000



Throw Pillows Available in 13" & 18'

Chair, Glider or Swing Seat Cushions Available in All Fabrics



Cabana Classic

Fretwork Cameo

45991-0003

Solana Seagull

32008-0000

Patterns



Brannon Redwood Milano Char







Fretwork Flax Luxe Indigo 45991-0001 45690-0000

To see all of the upholstery fabrics available, visit www.sunbrella.com.



Poly Furniture Warranty

Leisure Lawn's high-density polyethylene (HDPE) outdoor furniture carries a limited warranty against manufacturer defects in workmanship and materials for the period of twenty (20) years of residential use or five (5) years of commercial use from the date of original purchase. Ask your dealer for more details.

Color Durability

Leisure Lawns poly products have a time-proven record of excellent color durability. Our poly products are manufactured with HDPE featuring UV inhibitors that minimize fading. However, keep in mind that prolonged exposure to the sun will cause all colors to fade to some degree. Orange, red, and yellow are most susceptible to fading.



Stainless Steel Fasteners

We use stainless steel fasteners on all of our poly furniture. Stainless steel fasteners are proven to be more resistant to corrosion. We use high quality stainless steel to ensure superior protection when exposed to the elements. However, in extreme conditions, such as coastal areas where salt water is present, stainless steel hardware may require more cleaning and maintenance to avoid corrosion. You should regularly wash or rinse your furniture with fresh water to avoid corrosion.

Our hardware and fasteners are warranted to not fail structurally for the applicable warranty period (20 years residential use; 5 years commercial use). If not maintained, stainless steel may corrode in certain extreme conditions (coastal areas).





New & Improved Stainless Steel Swivels



Poly Furniture Care

Clean your poly furniture regularly with a non-abrasive soap and water to ensure the continued beauty of your furniture. Colors like white, gray or ivory and other of our lighter colors will need to be cleaned more frequently to maintain their original beauty. With our lighter colors, spray the furniture with a non-abrasive cleaner then wipe the furniture with a cloth and rinse off with warm, clean water. We would not recommend using a pressure washer. But if you choose to use one, do not hold the pressure washer too close to the furniture. It may cause the material to tear away so be sure to hold the top more than 12" away from the furniture.

Do not place items on the furniture that will leave a stain. Do not place hot items directly on the furniture. If properly cared for, you will be able to enjoy your poly furniture for many years!



Fanback Chairs packaged on pallets and prepared for shipping. Each skid contains 14 Fanback chairs.







POLY COLORS

Leisure Lawns Collection has twenty-two colorful options to choose from. All of our products are available in all colors unless otherwise noted.



Colors are representational only and cannot be guaranteed to be exact color matched.

RUSTIC COLORS


with a Smooth Finish

The Rustic Finish combines the look of natural wood with the quality and smoothness of poly. These rustic colors can be combined with any of our other colors for a beautiful two-tone color combination.

Rustic colors will incur an additional upcharge.









TWO-TONE COLORS

Combining just the right colors can create a special piece of furniture and our two-tone color combination possibilities are endless. Whether it's your favorite sport's teams colors or simply the right color combination to match

your decor, we can create a masterpiece for you. Choose one of our color combinations or create one that is unique to you!



- 1. Choose a piece of furniture.
- Choose your seat, arm,& back slats color.
- 3. Choose your frame color.







Suggested Two-Tone Color Combinations

Pick and choose any color combination. Not limited to the ones shown below.















WOODEN FURNITURE

Leisure Lawn's wooden furniture are classics when it comes to outdoor furniture. With its natural wood grain patterns, our wooden furniture will complement your outdoor living area perfectly.

This traditional wood lawn furniture is built with Premium pressure-treated kilndried Southern Yellow Pine. You can order these items unfinished to paint or finish them yourself or have them weather sealed at the factory.



Custom Engraving

Are you looking for a special gift for a wedding or anniversary? Our High Back Heart series with custom engraving is an excellent gift for that special occasion. Custom engraving is available on our poly and wood swings, gliders & benches. Custom engraving will incur an additional upcharge.

CHAIRS



Fanback Chair (360) 32"D x 32"W x 40"H Seat Size: 20"D x 21"W x 15"H



Curve Back Chair (300) 30"D x 28"W x 40"H Seat Size: 18"D x 21"W x 18"H



Curve Back Rocker (301) 36"D × 28"W × 39"H Seat Size: 18"D × 21"W × 17"H



ROCKERS

Fanback Rocker (365) 32"D x 32"W x 44"H Seat Size: 20"D x 21"W x 18"H



Folding Chair (700) 36"D x 32"W x 41"H Seat Size: 18.5"D x 23"W x 15"H



Easy Chair (320) 36"D x 29"W x 41"H Seat Size: 20"D x 20"W x 18"H



Easy Chair Rocker (321) 36"D x 29"W x 41"H Seat Size: 20"D x 20"W x 18"H



English Garden Chair (920) 26"D x 25"W x 41"H Seat Size: 18"D x 18"W x 18"H



Roll Back Chair (305) 36"D x 28"W x 39"H Seat Size: 18"D x 21"W x 17"H



Roll Back Rocker (315) 36"D x 28"W x 39"H Seat Size: 18"D x 21"W x 17"H



Chippendale Chair (921) 26"D x 25"W x 41"H Seat Size: 18"D x 18"W x 18"H



HB Heart Chair (310) 30"D x 28"W x 40"H Seat Size: 18"D x 21"W x 18"H



HB Heart Rocker (311) 36"D x 28"W x 39"H Seat Size: 18"D x 21"W x 17"H



6' Swings, Benches & Gliders All swings, benches, and gliders are also available in 6ft lengths except for the Easy Swing and Easy Glider.

SINGLE GLIDERS

Curve Back Glider (110) 30"D x 28"W x 40"H Seat Size: 18"D x 21"W x 18"H



Curve Back Swivel Glider (116) $30"D \times 28"W \times 40"H$ Seat Size: $18"D \times 21"W \times 18"H$

SWIVEL GLIDERS



4' GLIDERS

4' Curve Back Glider (406) 30"D x 51"W x 40"H Seat Size: 18"D x 44"W x 18"H



5' GLIDERS

5' Curve Back Glider (506) 30"D × 63"W × 40"H Seat Size: 18"D × 56"W × 18"H



Roll Back Glider (115) 30"D x 28"W x 40"H Seat Size: 18"D x 21"W x 18"H



Roll Back Swivel Glider (118) 30*D × 28*W × 40*H Seat Size: 18*D × 21*W × 18*H



4' Roll Back Glider (405) 30"D × 51"W × 40"H Seat Size: 18"D × 44"W × 18"H



5' Roll Back Glider (505) 30"D × 63"W × 40"H Seat Size: 18"D × 56"W × 18"H



HB Heart Glider (111) 30"D × 28"W × 40"H Seat Size: 18"D × 21"W × 18"H



HB Heart Swivel Glider (117) 30 "D \times 28 "W \times 40 "H Seat Size: 18 "D \times 21 "W \times 18 "H



HB Heart Glider (402) 30"D \times 51"W \times 40"H Seat Size: 18"D \times 44"W \times 18"H



HB Heart Glider (502) 30"D x 63"W x 40"H Seat Size: 18"D x 56"W x 18"H



Easy Glider (112) 32"D x 29"W x 42"H Seat Size: 20"D x 20"W x 18"H



Fanback Swivel Glider (119) 28"D × 28"W × 45"H Seat Size: 20"D × 21"W × 18"H

4' FANBACK GLIDER



4' West Chester Glider (400) 30"D × 51"W × 36"H Seat Size: 18"D × 44"W × 18"H



5' West Chester Glider (500) $30"D \times 63"W \times 36"H$ Seat Size: $18"D \times 56"W \times 18"H$



Fanback Glider (114) 28"D x 28"W x 45"H Seat Size: 20"D x 21"W x 18"H



Fanback Glider (340) $28\text{"D} \times 51\text{"W} \times 45\text{"H}$ Seat Size: $20\text{"D} \times 44\text{"W} \times 18\text{"H}$



4' Easy Glider (404) $32"D \times 53"W \times 42"H$ Seat Size: $20"D \times 43"W \times 18"H$



5' Easy Glider (504) 32"D x 65"W x 42"H Seat Size: 20"D x 55"W x 18"H



Wood A-Frame

76"D x 86"W x 76"H

for 4', 5', 6' swings

Seat Size: $18"D \times 40"W \times 18"H$

Seat Size: $18"D \times 40"W \times 18"H$

32"D x 51"W x 32"H

Seat Size: 20"D x 44"W

GLIDER SETTEES TABLES MISC SETTEES Curve Back Dbl Glider Settee (102) Folding Coffee Table (704) Curve Back Settee (200) 30"D x 70"W x 40"H 30"D x 80"W x 40"H 20"D x 15"W x 17"H Seat Size: $18"D \times 21"W \times 18"H$ Seat Size: $18"D \times 21"W \times 18"H$ Mailbox Post (808) Roll Back Dbl Glider Settee (105) Roll Back Settee (205) Folding Round Table (706) Ottoman (701) 30"D x 70"W x 40"H 30"D x 80"W x 40"H 17"Dia x 20"H 25"D x 23"W x 15"H **Seat Size:** 18"D × 21"W × 18"H Seat Size: $18"D \times 21"W \times 18"H$ Footstool (802) HB Heart Settee (201) HB Double Glider Settee (103) Round Side Table (76) 30"D x 80"W x 40"H 22"Dia x 20"H 30"D x 70"W x 40"H 15"D x 15"W x 10"H Seat Size: $18"D \times 21"W \times 18"H$ Seat Size: 18"D \times 21"W \times 18"H Easy Double Glider Settee (101) Garden Coffee Table (970) Fanback Settee (202) Chaise Lounge (801) 32"D x 80"W x 42"H 17"D x 39"W x 18"H 36"D x 68"W x 40"H 80"D x 23"W x 44"H Seat Size: $20"D \times 21"W \times 15"H$ Seat Size: $20"D \times 20"W \times 18"H$ **Seat Size:** 45"D x 23"W x 15"H **Back:** 20"H

WOOD OPTIONS

Give your furniture the Best - Water Sealer Stain! With the water sealer stain applied to your furniture you are sealing out the harsh weather. It's like waxing your furniture; the water just stays on top. The sealer helps minimize checking and cracking. Protect your furniture by choosing our Water Sealer Stain option.



Southern Yellow Pine



Without Sealer



With Sealer



WOOD FEATURES

- Built from Wolmanized Outdoor Wood which has earned the respect of Good Housekeeping and the GreenSpec list.
- You can paint or stain without discoloration from the preservative.
- Premium pressure-treated kiln-dried Southern Yellow Pine.



Assembled with bolts & screws for strength & durability



Quarter sawn wood used for beauty & distinction



Edges are smoothed & rounded to eliminate splinters



QUALITY MADE

handcrafted • precision fit & finish | natural wood or maintenance-free poly stainless steel hardware | many style and color choices